This report uses data for 2017 for LA and Wales comparative information

CARDIFF HIGH SCHOOL

Cardiff

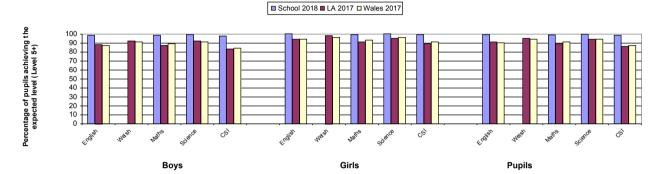
LA/School no: 681/4039

School comparative information: National Curriculum Assessments 2018

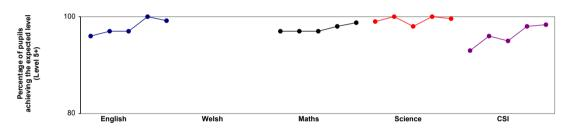
Key Stage 3

Percentage of boys, girls, and pupils achieving at least the expected level (Level 5+):

		Boys			Girls			Pupils		
	School 2018	LA 2017	Wales 2017	School 2018	LA 2017	Wales 2017	School 2018	LA 2017	Wales 2017	
English	98	88	87	100	94	94	99	91	90	
Welsh	0	92	91	0	98	96	0	95	94	
Maths	98	87	89	99	91	93	99	89	91	
Science	99	92	91	100	95	96	100	94	94	
CSI	98	83	84	99	89	91	98	86	87	



School Performance over time (2014 - 2018)



Notes:

2. CSI = Core Subject Indicator. To achieve the CSI a pupil must achieve at least the expected level 5 in both Mathematics and Science and either English or Welsh first language.

3. If there were no pupils eligible for assessment in a subject for a particular year the graph will discontinue and show a gap for that year.

^{1.} Figures for Welsh refer to attainment in Welsh first language only.

This report uses data for 2017 for LA and Wales comparative information

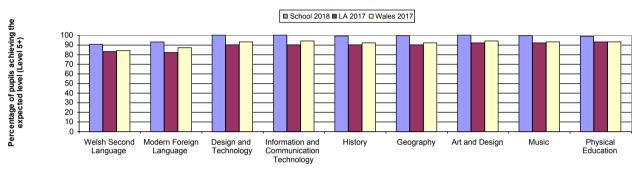
CARDIFF HIGH SCHOOL Cardiff

LA/School no: 681/4039

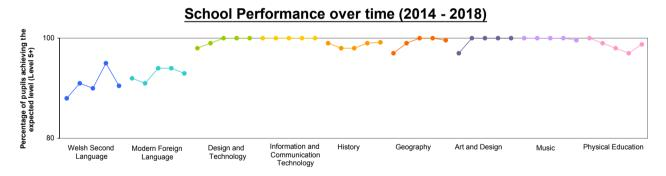
School comparative information: National Curriculum Assessments 2018 Key Stage 3

Percentage of pupils achieving the expected level (Level 5+)

	Boys			Girls			Pupils		
	School 2018	LA 2017	Wales 2017	School 2018	LA 2017	Wales 2017	School 2018	LA 2017	Wales 2017
Welsh Second Language	85	78	78	96	89	90	90	83	84
Modern Foreign Language	88	78	82	98	87	92	93	82	87
Design and Technology	100	88	91	100	92	96	100	90	93
Information and Communication Technology	100	88	92	100	93	96	100	90	94
History	98	88	89	100	93	95	99	90	92
Geography	99	87	89	100	92	95	100	90	92
Art and Design	100	88	90	100	97	97	100	92	94
Music	99	90	91	100	94	96	100	92	93
Physical Education	98	93	92	100	93	94	99	93	93







Notes:

1. If there were no pupils eligible for assessment in a subject for a particular year the graph will discontinue and show a gap for that year.